




Fail Safe Electric Strike lock for Glass Door

Specifications

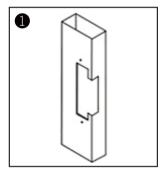
Lock Size	149x28Wx31H(mm)
Strike Structure	Stainless Steel
Holding Force	250kg
Voltage	DC12V
Current	240mA(ES-140A), 120mA(ES-140B)
Feature	Locked when energized
Surface Temperature	Within +20°C
Suitable Temperature	-10°C~25°C(14°F-131°F)
Faceplate Housing	Painted Steel
Function	Built-out MOV
Glass Thickness	8-12mm
Suitable For	Glass Door
Opening Model	90 Degree Swinging Door
Weight	0.4kg
Standard Packing	60pcs/box

Dimensions

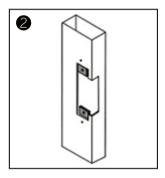
149x28Wx31H(mm)



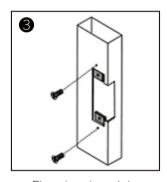
Installation



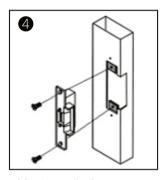
Cutting according to the size of the electric lock



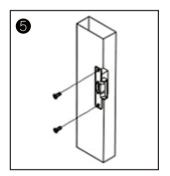
Insert extension plate



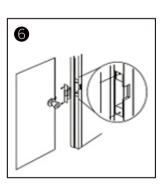
Fix extension plate



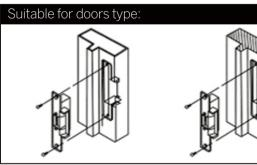
After installed, power on and test it



Fix strike lock



Finish



Metal door frame

Wooden door frame

